F-Band Faraday Isolator, 90° Twist Input

Description:

Model STF-08-91 is a full band Faraday isolator that operates from 90 to 140 GHz. The Faraday isolator is constructed with a longitudinal, magnetized ferrite rod that causes a Faraday rotation of the incoming RF signal. The Faraday isolator offers 30 dB typical isolation and 2.0 dB nominal insertion loss with good flatness. The return loss of the

isolator is 14 dB. The input and output ports are WR-08 waveguides with UG-387/U-M flanges and features a 90° twist.

Features:

- Full Waveguide Band Operation
- Moderate Insertion Loss
- High Isolation
- Instrumentation Grade
- 90 Degree Configuration



Applications:

- Test Labs
- Instrumentations
- Sub-assemblies

Devenenter	D dia incorrec	Turring	Marian
Parameter	Minimum	Typical	Maximum
RF Frequency	90 GHz		140 GHz
Insertion Loss		2.0 dB	2.6 dB
Isolation		30 dB	
Return Loss		14 dB	
Power Handling		0.8 W (CW)	1.0 W (CW)
Specification Temperature		+25 °C	
Operation Temperature	-40 °C		+85 °C

Mechanical Specifications:

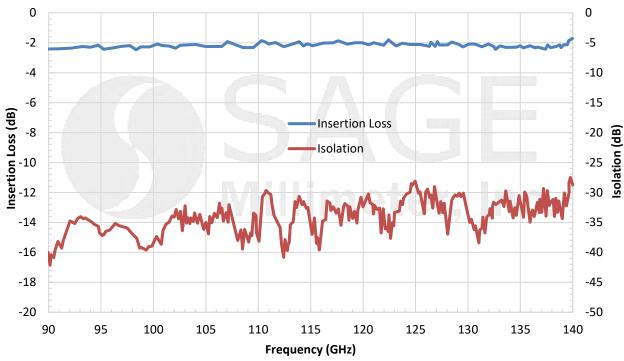
Item	Specification	
RF Input and Output	WR-08 Waveguide with UG-387/U-M Flange	
Waveguide Flange Material	Brass	
Waveguide Flange Finish	Gold Plated	
Cover Material	Aluminum	
Cover Finish	Black Anodized	
Weight	2.2 Oz	
Insertion Length	2.5″	
Outline	TF-SF-9	



www.sagemillimeter.com | 3043 Kashiwa Street, Torrance, CA 90505 Phone: 424-757-0168 | Fax: 424-757-0188 | Email: sales@sagemillimeter.com

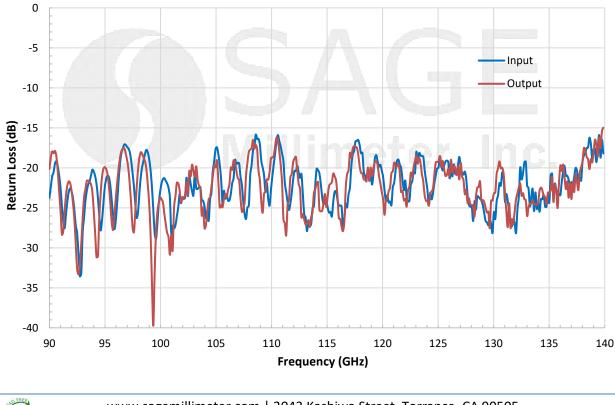
Electrical Specifications:

F-Band Faraday Isolator, 90° Twist Input



Typical Performance vs. Frequency

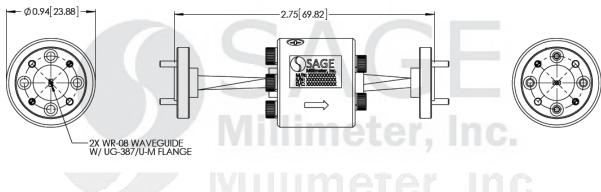




www.sagemillimeter.com | 3043 Kashiwa Street, Torrance, CA 90505 Phone: 424-757-0168 | Fax: 424-757-0188 | Email: sales@sagemillimeter.com

F-Band Faraday Isolator, 90° Twist Input

Mechanical Outline: (Unless otherwise specified, all dimensions are in inches [millimeters])



Note:

- All data presented is collected from a sample lot. Actual data may vary unit to unit.
- All testing was performed under +25°C case temperature.
- The standard model is offered under model number STF-08-S1.
- The compact version is offered under model number STF-08-91-C.
- Other custom mechanical configurations are available under different model numbers.
- SAGE Millimeter, Inc. reserves the right to change the information presented without notice.

Caution:

- Exceeding absolute maximum ratings will damage the device.
- The device is sensitive to magnetic fields. Always keep magnet fields 6 inches away.
- Any foreign objects in the waveguide will cause performance degradation and possible device damage.



www.sagemillimeter.com | 3043 Kashiwa Street, Torrance, CA 90505 Phone: 424-757-0168 | Fax: 424-757-0188 | Email: sales@sagemillimeter.com