

E-Band Waveguide Directional Coupler, 30 dB

Description:

Model SWD-3040H-12-SB is an E band, three-port waveguide directional coupler that delivers a 30 dB nominal coupling level and 30 dB minimum directivity across the full waveguide band from 60 to 90 GHz. The three-port coupler uses a traditional multi-hole and split block design to achieve a flat coupling level, high directivity, and low insertion loss. The interfaces of the



coupler are WR-12 waveguides with UG-387/U anti-cocking flanges. Custom coupling levels are available under different model numbers.

Features:

- Full Band Operation
- Low Insertion Loss
- High Directivity

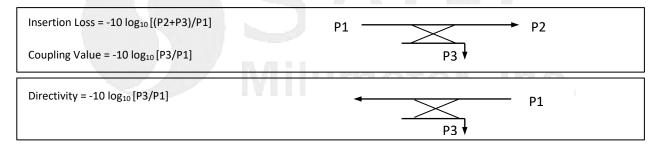
Applications:

- Test Labs
- Instrumentations
- Sub-assemblies

Electrical Specifications:

Parameter	Minimum	Typical	Maximum
Frequency	60 GHz		90 GHz
Insertion Loss*		0.8 dB	
Coupling*		30 dB	
Directivity*	30 dB	40 dB	
VSWR		1.08:1	1.1:1
Specification Temperature		+25°C	
Operating Temperature	-40°C		+85°C

^{*}The definition of the insertion loss, coupling and directivity is show as following.





www.sagemillimeter.com | 3043 Kashiwa Street, Torrance, CA 90505 Phone: 424-757-0168 | Fax: 424-757-0188 | Email: sales@sagemillimeter.com

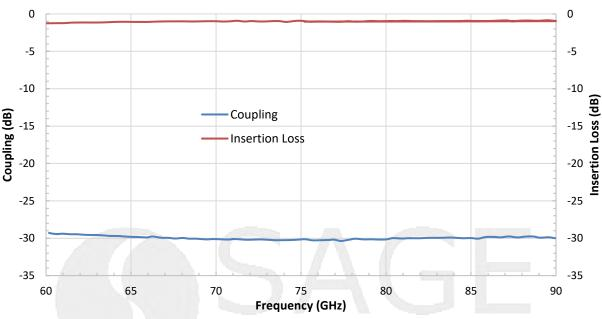


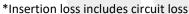
E-Band Waveguide Directional Coupler, 30 dB

Mechanical Specifications:

Item	Specification	
Through Ports	WR-12 Waveguide with UG-387/U Anti-Cocking Flange	
Coupled Port	WR-12 Waveguide with UG-387/U Anti-Cocking Flange	
Size	3.60" (L) X 0.95" (W) x 0.83" (H)	
Material	Brass	
Finish	Gold Plated	
Weight	7.5 Oz	
Outline	WD-SB-E-A	

Typical Coupling and Insertion Loss vs. Frequency





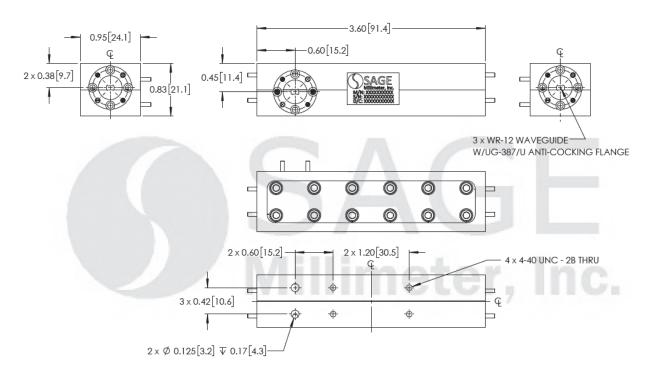


www.sagemillimeter.com | 3043 Kashiwa Street, Torrance, CA 90505 Phone: 424-757-0168 | Fax: 424-757-0188 | Email: sales@sagemillimeter.com



E-Band Waveguide Directional Coupler, 30 dB

Mechanical Outline: (Unless otherwise specified, all dimensions are in inches)



Note:

- All data was presented using a limited sample lot. Actual data may vary unit to unit.
- The insertion loss shown includes the loss due to coupling.
- SAGE Millimeter, Inc. reserves the right to change the information presented without notice.

Caution:

Any foreign objects in the waveguide will degrade performance and/or damage the device.





www.sagemillimeter.com | 3043 Kashiwa Street, Torrance, CA 90505 Phone: 424-757-0168 | Fax: 424-757-0188 | Email: sales@sagemillimeter.com