

# W-Band Waveguide Directional Coupler, 3 dB

## **Description:**

Model SWD-0340H-10-SB is a W band, three-port waveguide directional coupler that delivers a 3 dB nominal coupling level and 30 dB minimum directivity across the full waveguide band from 75 to 110 GHz. The three-port coupler uses a traditional multi-hole and split block design to achieve a flat coupling level, high directivity, and low insertion loss. The interfaces of the coupler are WR-10 waveguides with UG-387/U-M flanges. Custom coupling levels are available under different model numbers.



#### **Features:**

- Full Band Operation
- Low Insertion Loss
- High Directivity

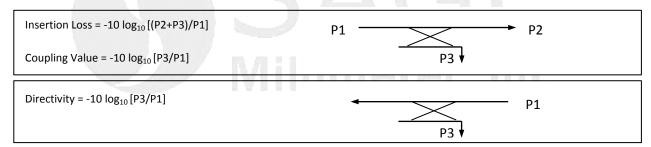
### **Applications:**

- Test Labs
- Instrumentations
- Sub-assemblies

#### **Electrical Specifications:**

Parameter	Minimum	Typical	Maximum
Frequency	75 GHz		110 GHz
Insertion Loss*		1.0 dB	
Coupling*		3 dB	
Directivity*	30 dB	40 dB	
Main Line VSWR			1.1:1
Specification Temperature		+25°C	
Operating Temperature	-40°C		+85°C

<sup>\*</sup> The definition of the insertion loss, coupling and directivity is show as following.





www.sagemillimeter.com | 3043 Kashiwa Street, Torrance, CA 90505 Phone: 424-757-0168 | Fax: 424-757-0188 | Email: sales@sagemillimeter.com



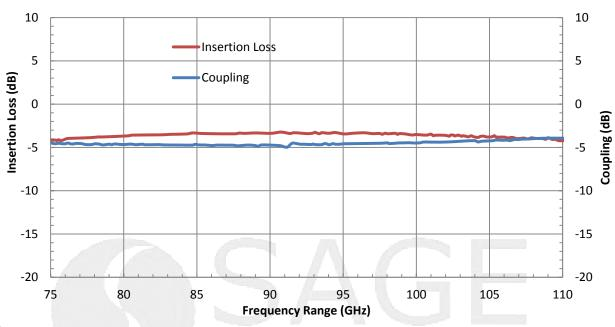
# W-Band Waveguide Directional Coupler, 3 dB

# **Mechanical Specifications:**

Item	Specification	
Through Ports	WR-10 Waveguide with UG-387/U-M Flange	
Coupled Port	WR-10 Waveguide with UG-387/U-M Flange	
Size	3.60" (L) X 0.95" (W) x 0.83" (H)	
Material	Brass	
Finish	Gold Plated	
Weight	7.7 Oz	
Outline	WD-SB-W	



### **Typical Insertion Loss and Coupling vs. Frequency**



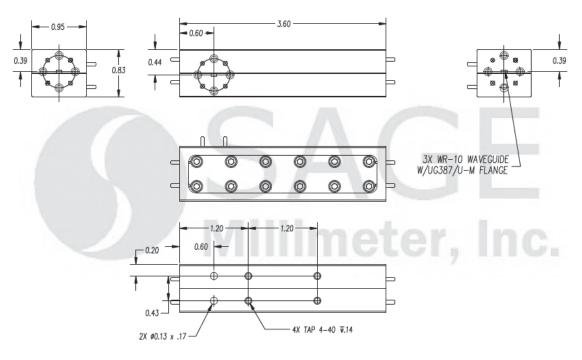
<sup>\*</sup>Insertion loss includes circuit loss

RoHS

www.sagemillimeter.com | 3043 Kashiwa Street, Torrance, CA 90505 Phone: 424-757-0168 | Fax: 424-757-0188 | Email: sales@sagemillimeter.com



**Mechanical Outline:** (Unless otherwise specified, all dimensions are in inches)



#### Note:

- All data was presented using a limited sample lot. Actual data may vary unit to unit.
- The insertion loss shown includes the loss due to coupling.
- SAGE Millimeter, Inc. reserves the right to change the information presented without notice.

#### Caution:

• Any foreign objects in the waveguide will degrade performance and/or damage the device.





www.sagemillimeter.com | 3043 Kashiwa Street, Torrance, CA 90505 Phone: 424-757-0168 | Fax: 424-757-0188 | Email: sales@sagemillimeter.com