

# V-Band Waveguide Bi-Directional Coupler, 6 dB

### **Description:**

Model SWD-0640H-15-BB is a V band, four-port waveguide bi-directional coupler that delivers a 6 dB nominal coupling level and 30 dB minimum directivity across the full waveguide band from 50 to 75 GHz. The four-port coupler uses a traditional multi-hole and split block design to achieve a flat coupling level, high directivity, and low insertion loss. The interfaces of the coupler are WR-15 waveguides with UG-385/U flanges. Custom coupling levels are available under different model numbers.



#### **Features:**

- Full Band Operation
- Low Insertion Loss
- High Directivity

## **Applications:**

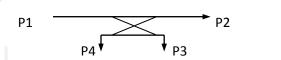
- Test Labs
- Instrumentation
- Sub-assemblies

#### **Electrical Specifications:**

Parameter	Minimum	Typical	Maximum
Frequency	50 GHz		75 GHz
Insertion Loss*		0.7 dB	
Coupling*		6 dB	
Directivity*	30 dB	40 dB	
VSWR			1.1:1
Specification Temperature	A A	+25°C	Ep.
Operating Temperature	-40°C		+85°C

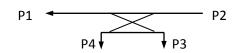
<sup>\*</sup> The definition of the insertion loss, coupling and directivity is shown below.

Insertion Loss =  $-10 \log_{10}[(P2+P3)/P1]$  when P4 is terminated. Coupling Value =  $-10 \log_{10}[P3/P1]$  when P4 is terminated. or  $-10 \log_{10}[P4/P2]$  when P3 is terminated.



Directivity =  $-10 \log_{10} [P3/P2]$  when P4 is terminated.

Directivity = -10  $log_{10}$  [P4/P1] when P3 is terminated.





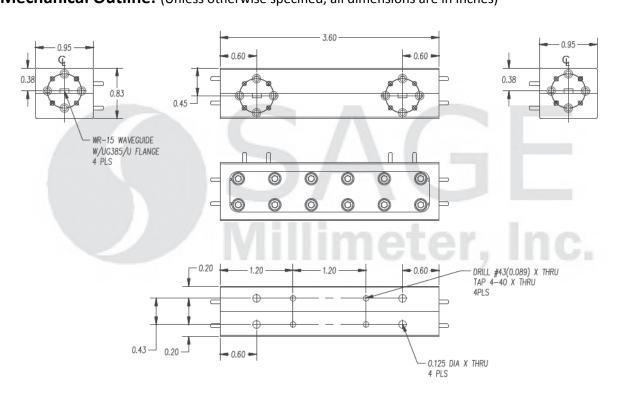
www.sagemillimeter.com | 3043 Kashiwa Street, Torrance, CA 90505 Phone: 424-757-0168 | Fax: 424-757-0188 | Email: sales@sagemillimeter.com



### **Mechanical Specifications:**

Item	Specification		
Through Ports	WR-15 Waveguide with UG-385/U Flange		
Coupled Port	WR-15 Waveguide with UG-385/U Flange		
Size	3.60" (L) X 0.95" (W) x 0.83" (H)		
Material	Brass		
Finish	Gold Plated		
Weight	7.5 Oz		
Outline	WD-BB-V		

**Mechanical Outline:** (Unless otherwise specified, all dimensions are in inches)



#### Note:

- All data was presented using a limited sample lot. Actual data may vary unit to unit.
- The insertion loss shown includes the loss due to coupling.
- SAGE Millimeter, Inc. reserves the right to change the information presented without notice.

#### **Caution:**

Any foreign objects in the waveguide will degrade performance and/or damage the device.



www.sagemillimeter.com | 3043 Kashiwa Street, Torrance, CA 90505 Phone: 424-757-0168 | Fax: 424-757-0188 | Email: sales@sagemillimeter.com