
SFA-603903420-12KF-E1

E-Band, X4 Active Frequency Multiplier, 60 to 90 GHz, +20 dBm Pout

Description:

Model SFA-603903420-12KF-E1 is an active X4 frequency multiplier. The multiplier has an input frequency of 15 to 22.5 GHz with a typical input power of +3 dBm and an output frequency of 60 to 90 GHz with a typical output power of +20 dBm. The multiplier also has a typical harmonic suppression of -20 dBc. The DC power requirement for the multiplier is +8 V_{DC} /800 mA. The input port configuration is a female K connector and the output is a WR-12 waveguide with a UG-



387/U anti-cocking flange. Other port configurations are available under different model numbers.

Features:

- Low Harmonic Emission
- Broadband Coverage
- High Output Power

Applications:

- Frequency Extenders
- Source Modules
- Communication Systems

Electrical Specifications:

Parameter	Minimum	Typical	Maximum
Input Frequency	15 GHz		22.5 GHz
Input Power		+3 dBm	+5 dBm
Output Frequency	60 GHz		90 GHz
Output Power		+20 dBm	
Harmonic Suppression		-20 dBc	
Spurious		-60 dBc	
Port Return Loss		10 dB	
DC Voltage	+6 V _{DC}	+8 V _{DC}	+16 V _{DC}
DC Supply Current		800 mA	
Specification Temperature		+25 °C	
Operating Temperature	0°C	or In	+50 °C

Mechanical Specifications:

Item	Specification	
Input Port	K(F)	
Output Port	WR-12 Waveguide with UG-387/U Anti-Cocking Flange	
Bias	Solder Pin	
Case Material	Aluminum	
Finish	Gold Plated	
Weight	1.6 Oz	
Size	1.10" (W) x 1.80" (L) x 0.75" (H)	
Outline	FA-SE-2CW-A-1.8	

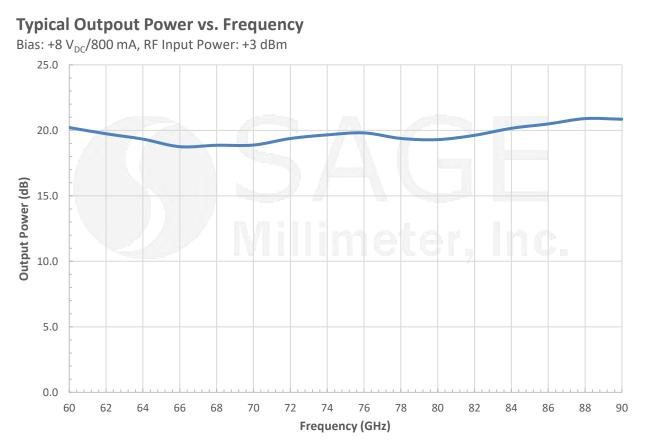


www.sagemillimeter.com | 3043 Kashiwa Street, Torrance, CA 90505 Phone: 424-757-0168 | Fax: 424-757-0188 | Email: sales@sagemillimeter.com

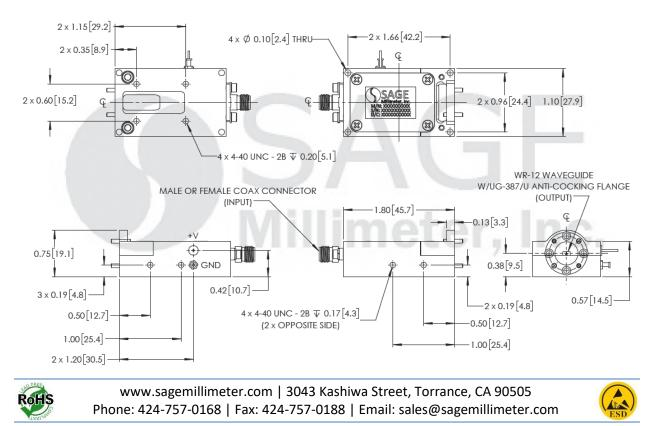


SFA-603903420-12KF-E1

E-Band, X4 Active Frequency Multiplier, 60 to 90 GHz, +20 dBm Pout



Mechanical Outline: (Unless otherwise specified, all dimensions are in inches [millimeters])



E-Band, X4 Active Frequency Multiplier, 60 to 90 GHz, +20 dBm Pout

Note:

- All data presented is collected from a sample lot. Actual data may vary unit to unit, slightly.
- All testing was performed under +25 °C case temperature.
- SAGE Millimeter, Inc. reserves the right to change the information presented without notice.
- Other mechanical configurations are available under different model numbers.

Caution:

- Exceeding absolute maximum ratings shown will damage the device.
- The device is static sensitive. Always follow ESD rules when working with the device.
- The case temperature of the device shall never exceed +50 °C. Use proper heatsink or fan if necessary.
- Any foreign objects in the waveguide will cause performance degradation and may damage the device.
- Proper torque, 8.0 ± 0.15 inch-pounds (0.90 ± 0.02 Nm), should be applied. SAGE Millimeter torque wrench, model SCH-08008-S1, is highly recommended.





www.sagemillimeter.com | 3043 Kashiwa Street, Torrance, CA 90505 Phone: 424-757-0168 | Fax: 424-757-0188 | Email: sales@sagemillimeter.com

