


X8 Active Frequency Multiplier, 90 to 98 GHz, +10 dBm Pout

Description:

Model SFA-903983810-10SF-E1 is an active X8 frequency multiplier. The multiplier has an input frequency of 11.25 to 12.25 GHz with a typical input power of +5 dBm and an output frequency of 90 to 98 GHz with a typical output power of +10 dBm. The multiplier also has a typical harmonic suppression of -15 dBc. The DC power requirement for the multiplier is +8 V_{DC}/450 mA. The input port configuration is a female SMA connector and the output is a WR-10 waveguide with a UG-



387/U-M anti-cocking flange. Other port configurations are available under different model numbers.

Features:

- Low Harmonic Components
- **High Output Power**

Applications:

- **Frequency Extenders**
- **Communication Systems**
- Radar Systems

Electrical Specifications:

Parameter	Minimum	Typical	Maximum
Input Frequency	11.25 GHz		12.25 GHz
Input Power		+5 dBm	+15 dBm
Output Frequency	90.00 GHz		98.00 GHz
Output Power		+10 dBm	
Harmonic Suppression		-15 dBc	
Spurious		60 dBc	17
Port Return Loss	/\	10 dB	
DC Voltage	+6 V _{DC}	+8 V _{DC}	+15 V _{DC}
DC Supply Current		450 mA	
Specification Temperature		+25 °C	10
Operating Temperature	0 °C		+50 °C

Mechanical Specifications:

Item	Specification
Input Port	SMA (F)
Output Port	WR-10 Waveguide with UG-387/U-M Anti-Cocking Flange
Bias	Solder Pin
Case Material	Aluminum
Finish	Gold Plated
Weight	1.6 Oz
Size	1.10" (W) X 1.80" (L) X 0.75" (H)
Outline	FA-SW-2CW-A-1.8



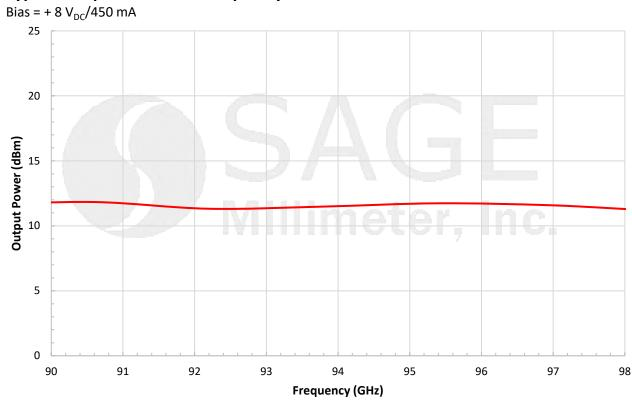
www.sagemillimeter.com | 3043 Kashiwa Street, Torrance, CA 90505 Phone: 424-757-0168 | Fax: 424-757-0188 | Email: sales@sagemillimeter.com



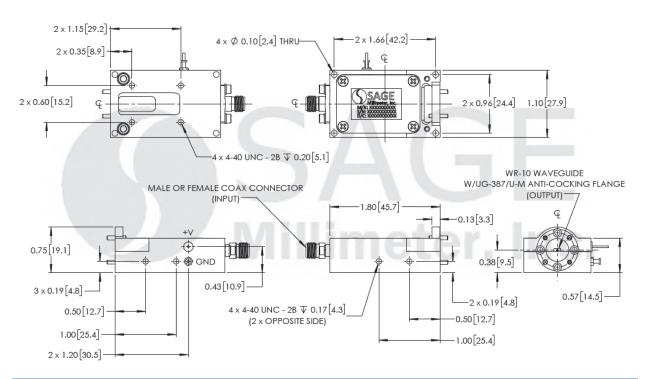


X8 Active Frequency Multiplier, 90 to 98 GHz, +10 dBm Pout

Typical Output Power vs. Frequency



Mechanical Outline: (Unless otherwise specified, all dimensions are in inches [millimeters])





www.sagemillimeter.com | 3043 Kashiwa Street, Torrance, CA 90505 Phone: 424-757-0168 | Fax: 424-757-0188 | Email: sales@sagemillimeter.com





X8 Active Frequency Multiplier, 90 to 98 GHz, +10 dBm Pout

Note:

- All data presented is collected from a sample lot. Actual data may vary unit to unit, slightly.
- All testing was performed under +25 °C case temperature.
- SAGE Millimeter, Inc. reserves the right to change the information presented without notice.
- Other mechanical configurations are available under different model numbers.

Caution:

- Exceeding absolute maximum ratings shown will damage the device.
- The device is static sensitive. Always follow ESD rules when working with the device.
- The case temperature of the device shall never exceed +50 °C. Use proper heatsink or fan if necessary.
- Any foreign objects in the waveguide will cause performance degradation and may damage the device
- Proper torque, 8.0 ± 0.15 inch-pounds (0.90 \pm 0.02 Nm), should be applied. **SAGE Millimeter** torque wrench, model SCH-08008-S1, is highly recommended.





