# **High Pass Filter**

# VHF-1200+

# 50O

# 1220 to 4600 MHz

#### **Maximum Ratings**

Operating Temperature	-55°C to 100°C
Storage Temperature	-55°C to 100°C
RF Power Input*	7W max.

<sup>\*</sup> Passband rating, derate linearly to 3W at 100°C ambient. Permanent damage may occur if any of these limits are exceeded

#### **Features**

- rugged unibody construction, small size
- 7 sections
- temperature stable

**Applications** • sub-harmonic rejection • transmitters/receivers

- · excellent power handling, 7W
- low cost

• lab use

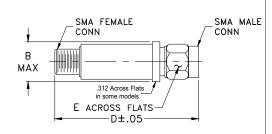
CASE STYLE: FF704

Connectors Model SMA VHF-1200+

#### +RoHS Compliant

The +Suffix identifies RoHS Compliance. See our web site for RoHS Compliance methodologies and qualifications

# **Outline Drawing**



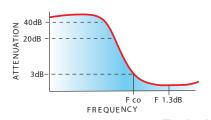
## Outline Dimensions (inch)

wt	Ε	D	В
grams	.312	1.43	.410
10.0	7 92	36.32	10 41

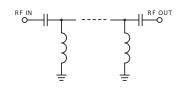
# Electrical Specifications (T<sub>AMB</sub>=25°C)

STOP (MI	Hz)	fco, MHz Nom.	PASSI (MI			R (:1) /p.	NO. OF SECTIONS
Mi	ın.	(loss 3 dB)	(loss < 1.3 dB)	(loss < 2 dB)		Frequency (MHz)	
(loss > 40 dB)	(loss > 20 dB)	Тур.	Max.	Typ.	Stopband	1.5:1	
750	910	1180	1380-4000	1220-4600	20:1	1300-3200	7

## typical frequency response

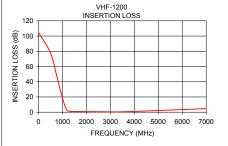


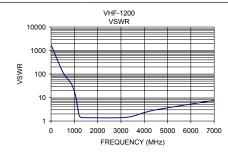
# electrical schematic



### **Typical Performance Data**

Frequency (MHz)	Insertion Loss (dB)	VSWR (:1)
	. ,	
1	104.60	1737.18
500	77.89	124.09
750	49.00	56.04
910	29.02	32.18
1050	13.46	12.18
1130	5.97	4.39
1180	3.08	2.29
1220	1.98	1.62
1300	1.24	1.39
1380	0.97	1.39
3200	0.46	1.43
4000	1.04	2.29
4600	1.72	3.14
7000	4.66	7.56





A. Performance and quality attributes and conditions not expressly stated in this specification document are intended to be excluded and do not form a part of this specification document.

B. Electrical specifications and performance data contained in this specification document are based on Mini-Circuit's applicable established test performance criteria and measurement instructions.

C. The parts covered by this specification document are subject to Mini-Circuits standard limited warranty and terms and conditions (collectively, "Standard Terms"); Purchasers of this part are entitled to the rights and benefits contained therein. For a full statement of the Standard Terms and the exclusive rights and remedies thereunder, please visit Mini-Circuits' website at www.minicircuits.com/MCLStore/terms.jsp