# Surface Mount **RF Transformer**

50Ω

# 0.15 to 200 MHz

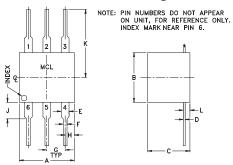
### **Maximum Ratings**

Operating Temperature	-20°C to 85°C
Storage Temperature	-55°C to 100°C
RF Power	0.25W
DC Current	30mA
Permanent demage may ecour if any	of those limits are exceeded

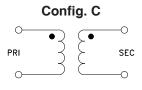
#### **Pin Connections**

4
6
3
1
_
2,5

# Outline Drawing



0	utline	Dime	ensior	າ <b>ຣ (</b> ຫ	ich)
<b>A</b>	<b>B</b>	<b>C</b>	D	<b>E</b>	<b>F</b>
.30	.27	.23	.010	.042	.020
7.62	6.86	5.84	0.25	1.07	0.51
<b>G</b>	H	J	K	L	wt
. <b>100</b>	.05	.09	.31	.036	grams
2.54	1.27	2.29	7.87	0.91	0.50



#### Features

- wideband, 0.15 to 200 MHz
- good return loss
- also available with plug-in (X65) surface mount gull-wing (KK81) leads

#### Applications

- impedance matching
- VHF
- receivers/transmitters



T9-1+



+RoHS Compliant The +Suffix identifies RoHS Compliance. See our web site for RoHS Compliance methodologies and qualifications

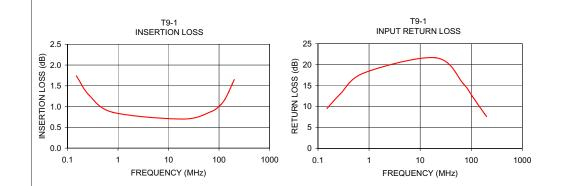
# **Transformer Electrical Specifications**

	FREQUENCY (MHz)	INSERTION LOSS*		
		3 dB MHz	2 dB MHz	1 dB MHz
9	0.15-200	0.15-200	0.3-150	2-40

\* Insertion Loss is referenced to mid-band loss, 0.7 dB typ.

### **Typical Performance Data**

.,,,				
	FREQUENCY (MHz)	INSERTION LOSS (dB)	INPUT R. LOSS (dB)	
	0.15	1.74	9.52	
	0.27	1.27	12.91	
	0.80	0.86	18.03	
	20.00	0.70	21.64	
	70.00	0.88	15.43	
	105.00	1.03	12.45	
	130.00	1.17	10.81	
	155.00	1.35	9.48	
	182.00	1.54	8.28	
	200.00	1.65	7.60	



Notes
A Performance and quality attributes and conditions not expressly stated in this specification document are intended to be excluded and do not form a part of this specification document.
B. Electrical specifications and performance data contained in this specification document are based on Mini-Circuit's applicable established test performance criteria and measurement instructions.
C. The parts covered by this specification document are subject to Mini-Circuit's standard limited warranty and terms and conditions (collectively, "Standard Terms"); Purchasers of this part are entitled to the rights and benefits contained therein. For a full statement of the Standard Terms and the exclusive rights and remedies thereunder, please visit Mini-Circuit's website at www.minicircuits.com/MCLStore/terms.jsp

Mini-Circuits

REV. B M151107 T9-1 IG/TD/CP 151007