## Surface Mount

# **RF Transformer**

0.3 to 140 MHz

# T8-1T+



### +RoHS Compliant

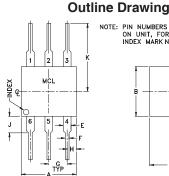
The +Suffix identifies RoHS Compliance. See our web site for RoHS Compliance methodologies and qualifications

#### **Maximum Ratings**

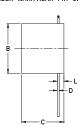
Operating Temperature	-20°C to 85°C
Storage Temperature	-55°C to 100°C
RF Power	0.25W
DC Current	30mA
Pormonant damage may occur if any	of those limits are evened

#### **Pin Connections**

PRIMARY DOT	4
PRIMARY	6
SECONDARY DOT	3
SECONDARY	1
SECONDARY CT	2
NOT USED	5



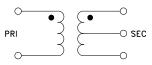
NOTE: PIN NUMBERS DO NOT APPEAR ON UNIT, FOR REFERENCE ONLY. INDEX MARK NEAR PIN 6.



#### Outline Dimensions (inch )

<b>F</b>	<b>E</b>	<b>D</b>	<b>C</b>	<b>B</b>	<b>A</b>
. <b>020</b>	. <b>042</b>	. <b>010</b>	. <b>23</b>	. <b>27</b>	. <b>30</b>
0.51	1.07	0.25	5.84	6.86	7.62
wt	L	K	J	H	G
grams	.036	.31	.09	.05	.100
0.50	0.91	7.87	2.29	1.27	2.54

## Config. A



#### **Features**

- good return loss
- also available with surface mount gull wing (KK81) plug-in (X65) leads

#### **Applications**

- VHF receivers/transmitters
- impedance matching

#### **Transformer Electrical Specifications**

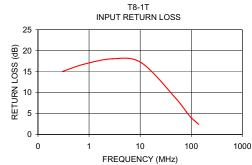
RATIO	FREQUENCY (MHz)	INSERTION LOSS*		
		3 dB MHz	2 dB MHz	1 dB MHz
8	0.3-140	0.3-140	0.7-90	1-60

<sup>\*</sup>Insertion Loss is referenced to mid-band loss, 0.4 dB typ.

#### **Typical Performance Data**

FREQUE (MH:		N INPUT R. LOSS (dB)	
0.30	0.66	15.02	
0.78	0.57	16.74	
2.87	0.42	18.05	
10.54	0.40	17.12	
49.74	0.46	8.63	
81.07	0.56	5.31	
97.98	0.67	4.11	
114.26	0.80	3.35	
126.99	0.94	2.87	
140.00	1.15	2.40	





- A. Performance and quality attributes and conditions not expressly stated in this specification document are intended to be excluded and do not form a part of this specification document.

  B. Electrical specifications and performance data contained in this specification document are based on Mini-Circuit's applicable established test performance criteria and measurement instructions.

  C. The parts covered by this specification document are subject to Mini-Circuit satandard limited warranty and terms and conditions (collectively, "Standard Terms"); Purchasers of this part are entitled to the rights and benefits contained therein. For a full statement of the Standard Terms and the exclusive rights and remedies thereunder, please visit Mini-Circuits' website at www.minicircuits.com/MCLStore/terms.jsp