# Surface Mount

# **RF Transformer**

0.05 to 250 MHz

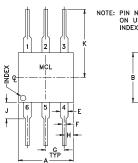
# **Maximum Ratings**

Operating Temperature	-20°C to 85°C		
Storage Temperature	-55°C to 100°C		
RF Power	0.25W		
DC Current	30mA		
Pormonant damage may occur if any	of those limits are evenedo		

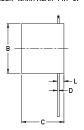
## **Pin Connections**

PRIMARY DOT	_4
PRIMARY	6
SECONDARY DOT	3
SECONDARY	1
SECONDARY CT	2
NOT USED	5

# **Outline Drawing**



NOTE: PIN NUMBERS DO NOT APPEAR ON UNIT, FOR REFERENCE ONLY. INDEX MARK NEAR PIN 6.



# Outline Dimensions (inch )

<b>F</b>	<b>E</b>	<b>D</b>	<b>C</b>	<b>B</b>	<b>A</b> . <b>30</b> 7.62
. <b>020</b>	. <b>042</b>	. <b>010</b>	. <b>23</b>	. <b>27</b>	
0.51	1.07	0.25	5.84	6.86	
wt	.036	K	J	H	G
grams		.31	.09	.05	.100
0.50	0.91	7.87	2.29	1.27	2.54

# Config. A



# **Features**

- wideband, 0.05 to 250 MHz
- excellent return loss
- also available with surface mount gull wing (KK81) plug-in (X65) leads

- **Applications** • impedance matching
- receivers/transmitters



CASE STYLE: W38 PRICE: \$4.95 ea. QTY (1-9)

+RoHS Compliant

The +Suffix identifies RoHS Compliance. See our web site for RoHS Compliance methodologies and qualifications

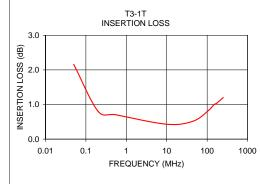
# **Transformer Electrical Specifications**

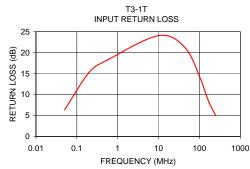
Ω <b>RATIO</b> (Secondary/Primary)	FREQUENCY (MHz)	INSERTION LOSS*		
		3 dB MHz	2 dB MHz	1 dB MHz
3	0.05-250	0.05-250	0.1-200	0.5-70

\*Insertion Loss is referenced to mid-band loss, 0.5 dB typ.

# **Typical Performance Data**

FREQUENCY (MHz)	INSERTION LOSS (dB)	INPUT R. LOSS (dB)	
0.05	2.16	6.33	
0.20	0.80	15.33	
0.57	0.70	18.27	
10.03	0.43	24.05	
45.28	0.52	21.10	
108.53	0.83	13.49	
125.32	0.90	11.82	
149.29	1.00	9.69	
173.68	1.04	8.00	
250.00	1.20	5.00	





- A. Performance and quality attributes and conditions not expressly stated in this specification document are intended to be excluded and do not form a part of this specification document.

  B. Electrical specifications and performance data contained in this specification document are based on Mini-Circuit's applicable established test performance criteria and measurement instructions.

  C. The parts covered by this specification document are subject to Mini-Circuit satandard limited warranty and terms and conditions (collectively, "Standard Terms"); Purchasers of this part are entitled to the rights and benefits contained therein. For a full statement of the Standard Terms and the exclusive rights and remedies thereunder, please visit Mini-Circuits' website at www.minicircuits.com/MCLStore/terms.jsp