RF Transformer

5 to 120 MHz

T2-1-2W-X65+ T2-1-2W-X65



CASE STYLE: X65

+RoHS Compliant

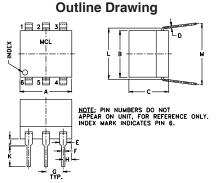
The +Suffix identifies RoHS Compliance. See our web site for RoHS Compliance methodologies and qualifications

Maximum Ratings

Operating Temperature	-20°C to 85°C
Storage Temperature	-55°C to 100°C
RF Power	2W
DC Current	30mA
Permanent damage may occur if any	of these limits are exceeded

Pin Connections

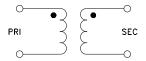
PRIMARY DOT	4
PRIMARY	6
SECONDARY DOT	3
SECONDARY	1
SECONDARY CT	_
NOT USED	2,5



Outline Dimensions (inch)

G	F	E	D	С	В	Α
.100	.020	.042	.010	.23	.27	.30
2.54	0.51	1.07	0.25	5.84	6.86	7.62
wt		М	L	K	J	Н
grams		.35	.300	.11	.04	.05
0.50		8.89	7.62	2.79	1.02	1 27

Config. C



Features

- excellent return loss
- also available with flat-pack (W38) & surface mount gull-wing (KK81) leads

Applications

- HF/VHF
- receivers/transmitters

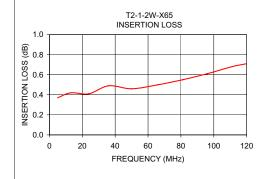
Transformer Electrical Specifications

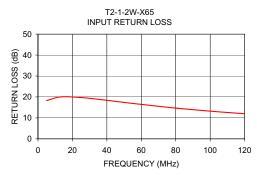
Ω RATIO (Secondary/Primary)	FREQUENCY (MHz)	INSERTION LOSS*		
		3 dB MHz	2 dB MHz	1 dB MHz
2	5-120	_	_	5-120

^{*} Insertion Loss is referenced to mid-band loss, 0.4 dB typ.

Typical Performance Data

FREQUENCY (MHz)	INSERTION LOSS (dB)	INPUT R. LOSS (dB)	
5.00	0.37	18.23	
13.00	0.42	20.02	
24.00	0.41	19.80	
36.00	0.49	18.79	
50.00	0.46	17.40	
66.00	0.50	15.90	
81.00	0.55	14.60	
96.00	0.61	13.50	
111.00	0.68	12.53	
120.00	0.71	12.01	





- A. Performance and quality attributes and conditions not expressly stated in this specification document are intended to be excluded and do not form a part of this specification document.

 B. Electrical specifications and performance data contained in this specification document are based on Mini-Circuit's applicable established test performance criteria and measurement ins.

 C. The parts covered by this specification document are subject to Mini-Circuits standard limited warranty and terms and conditions (collectively: "Standard Terms"): Purchases of this part. Electrical specifications and performance data contained in this specification document are based on Mini-Circuit's applicable established test performance criteria and measurement instructions.

 The parts covered by this specification document are subject to Mini-Circuits standard limited warranty and terms and conditions (collectively, "Standard Terms"); Purchasers of this part are entitled to the rights and benefits contained therein. For a full statement of the Standard Terms and the exclusive rights and remedies thereunder, please visit Mini-Circuits' website at www.minicircuits.com/MCLStore/terms.jsp