# **RF Transformer**

0.2 to 150 MHz

## T14-1-KK81+



+RoHS Compliant The +Suffix identifies RoHS Compliance. See our web site for RoHS Compliance methodologies and qualifications

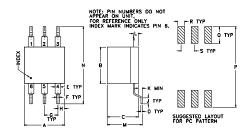
#### **Maximum Ratings**

Operating Temperature	-20°C to 85°C		
Storage Temperature	-55°C to 100°C		
RF Power	250mW		
DC Current	30mA		
Dermanant damage may easy if any of these limits are as			

#### **Pin Connections**

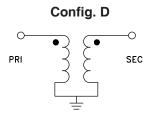
PRIMARY DOT	6
PRIMARY	3
SECONDARY DOT	1
SECONDARY	3
NOT USED	2,4,5

## **Outline Drawing**



#### Outline Dimensions (inch )

.30 7.62	.27	.23	.010	.042 1.07	.020	.100	.05	. <b>05</b> 1.27
.020	.036	.26	.575	<b>P</b> . <b>600</b> 15.24	.125	.050	.100	grams



#### **Features**

- wideband, 0.2 to 150 MHz
- · good return loss
- also available with plug-in (X65) & flat-pack (W38) leads

### **Applications**

- impedance matching
- radio communication

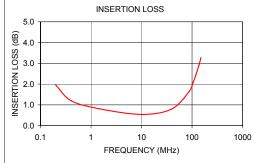
#### **Transformer Electrical Specifications**

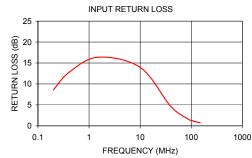
Ω <b>RATIO</b> (Secondary/Primary)	FREQUENCY (MHz)	INSERTION LOSS*		
		3 dB MHz	2 dB MHz	1 dB MHz
14	0.2-150	0.2-150	0.5-100	2-50

<sup>\*</sup> Insertion Loss is referenced to mid-band loss, 0.6 dB typ.

#### **Typical Performance Data**

FREQUE( (MHz)		N INPUT R. LOSS (dB)	
0.20	1.96	8.58	
0.41	1.20	12.75	
1.48	0.81	16.38	
10.09	0.54	13.93	
39.40	0.80	4.69	
86.71	1.63	1.60	
104.96	2.08	1.21	
118.91	2.44	1.01	
138.49	2.95	0.83	
150.00	3.28	0.76	





- A. Performance and quality attributes and conditions not expressly stated in this specification document are intended to be excluded and do not form a part of this specification document.

  B. Electrical specifications and performance data contained in this specification document are based on Mini-Circuit's applicable established test performance criteria and measurement ins.

  C. The parts covered by this specification document are subject to Mini-Circuits standard limited warranty and terms and conditions (collectively: "Standard Terms"): Purchases of this part. Electrical specifications and performance data contained in this specification document are based on Mini-Circuit's applicable established test performance criteria and measurement instructions.

  The parts covered by this specification document are subject to Mini-Circuits standard limited warranty and terms and conditions (collectively, "Standard Terms"); Purchasers of this part are entitled to the rights and benefits contained therein. For a full statement of the Standard Terms and the exclusive rights and remedies thereunder, please visit Mini-Circuits' website at www.minicircuits.com/MCLStore/terms.jsp