

IMAGE REJECT DOUBLE-BALANCED MIXERS

IRW-0618



Features

- LO/RF 6.0 to 18.0 GHz
- IF 4 to 210 MHz
- 7.5 dB Typical Conversion Loss
- 35 dB Typical LO to RF Isolation
- 23 dB Typical Image Rejection
- Connectorized
- Ultra-Broadband IF

Electrical Specifications - Specifications guaranteed from -55 to +100°C, measured in a 50-Ohm system.

Parameter	LO (GHz)	RF (GHz)	IF (MHz)	Min	Тур	Max	Diode Option LO drive level (dBm)
Conversion Loss (dB)	6.0-18.0	6.0-18.0	4-210		7.5	9.0	
Image Rejection (dB)	8.0-18.0	8.0-18.0	4-210	16	23		
	6.0-18.0	6.0-18.0	4-210	14	23		
Isolation (dB)							
LO-RF	8.0-18.0	8.0-18.0		25	35		
LO-IF	8.0-18.0	8.0-18.0			25		
RF-IF	8.0-18.0	8.0-18.0			25		
Input 1 dB Compression (dBm)	6.0-18.0	6.0-18.0			+4		L (+10 to +13)
					+6		M (+13 to +16)
Input Two-Tone Third Order	6.0-18.0	6.0-18.0			+14		L (+10 to +13)
Intercept Point (dBm)					+16		M (+13 to +16)

Part Number Options

Please specify diode level and package style by adding to model number.					
Package Style(s) ¹	Example				
<u>XW</u> (-1 or -2)	IRW-0618 <u>L</u> <u>XW-1</u>				

 $^{^{1}}$ -1 = FL < FR; -2 = FL > FR. Higher LO drive levels are available.

Marki Microwave reserves the right to make changes to the product(s) or information contained herein without notice. Marki Microwave makes no warranty, representation or guarantee regarding the suitability of its products for any particular purpose, nor does Marki Microwave assume any liability whatsoever arising out of the use of or application of any product.

215 Vineyard Court, Morgan Hill, CA 95037 | Ph: 408.778.4200 | Fax 408.778.4300 | info@markimicrowave.com



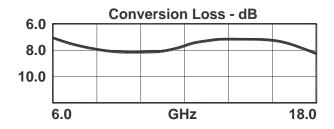
IMAGE REJECT DOUBLE-BALANCED MIXERS

IRW-0618

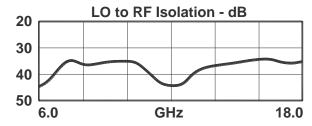
Page 2

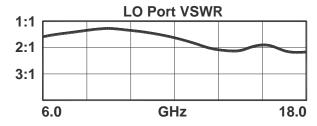
LO/RF 6.0 to 18.0 GHz IF 4 to 210 MHz

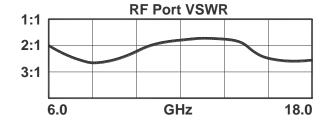
Typical Performance











DATA SHEET NOTES:

- 1. Mixer Conversion Loss Plot IF frequency is 70 MHz.
- 2. Mixer Noise Figure typically measures within 0.5 dB of conversion loss for IF frequencies greater than 5 MHz.
- 3. Conversion Loss typically degrades less than 0.5 dB for LO drives 2 dB below the lowest and 3 dB above highest nominal LO drive levels.
- 4. Conversion Loss typically degrades less than 0.5 dB at +100°C and improves less than 0.5 dB at -55°C.
- 5. Maximum input power is +26 dBm at +25°C, derated linearly to +23 dBm at +100°C.
- 6. Specifications are subject to change without notice. Contact Marki Microwave for the most recent specifications and data sheets.
- 7. Catalog mixer circuits are continually improved. Configuration control requires custom mixer model numbers and specifications.

Marki Microwave reserves the right to make changes to the product(s) or information contained herein without notice. Marki Microwave makes no warranty, representation, or guarantee regarding the suitability of its products for any particular purpose, nor does Marki Microwave assume any liability whatsoever arising out of the use or application of any product.



215 Vineyard Court, Morgan Hill, CA 95037 | Ph: 408.778.4200 | Fax 408.778.4300 | info@markimicrowave.com

www.markimicrowave.com