

The BTN-0050 is constructed using a custom-made, resonance-free conical inductor to achieve extremely broadband performance. By minimizing the overall inductor size and using proprietary packaging techniques, the BTN-0050 is a superior option in terms of performance, reliability and ease-of-use when compared to cumbersome self-made bias tees employing off-the-shelf conical inductors. The extremely low cutoff and resonance free operation makes the BTN-0050 suitable for biasing amplifiers, lasers, and modulators driven with high frequency data patterns.

BTN-0050



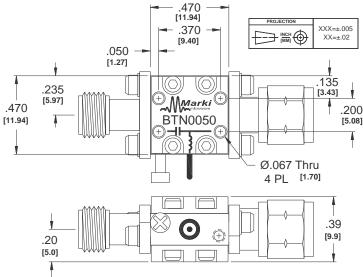
Features

- Broadband: 40 kHz to 50 GHz
- Low Insertion Loss
- Non-Resonant
- Compact Size

Electrical Specifications	- Specifications guaranteed from	m -55 to +100°C, measured in a 50 Ω syster	n.
----------------------------------	----------------------------------	---	----

Parameter	Frequency Range	Min	Тур	Мах
Insertion Loss (dB)			1.8	2.5
DC Port Isolation (dB)			30	
Return Loss (dB)			14	
RF Power (W)	40 kHz-50 GHz			1
DC Current (mA)				500
DC Voltage (V)				30
DC Resistance (Ω)			6	
Risetime/Falltime (ps) ¹			11	

¹Specified as 90%/10%. Calculated from $\tau_{bt}^2 = (\tau_{out}^2 - \tau_{in}^2)$



215 Vineyard Court, Morgan Hill, CA 95037 | Ph: 408.778.4200 | Fax 408.778.4300 | info@markimicrowave.com 06/12/13



BTN-0050

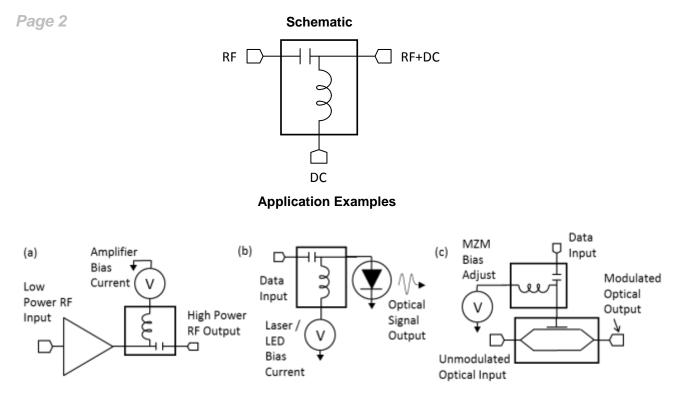
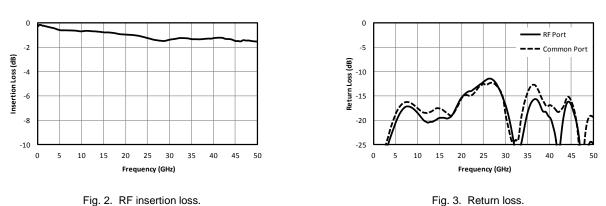


Fig. 1. Example Schematics of a) Broadband Microwave Amplifier Biasing, b) Laser/LED Biasing for Data Communication and c) Mach-Zender Modulator Biasing for Data Communication



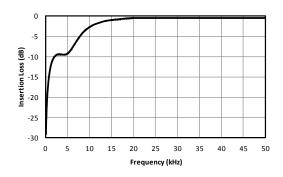
Typical Performance

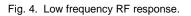


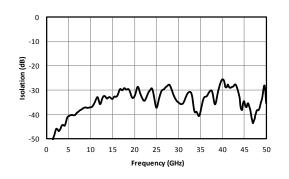


BTN-0050











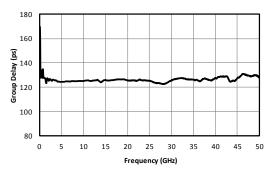


Fig. 8. Group delay.

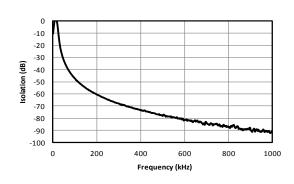
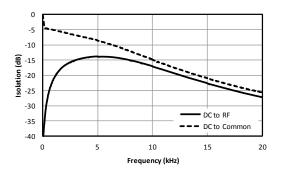
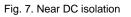


Fig. 5. Low frequency isolation.





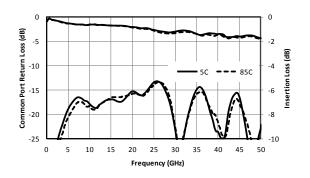


Fig. 9. Performance over temperature



BTN-0050

Page 4

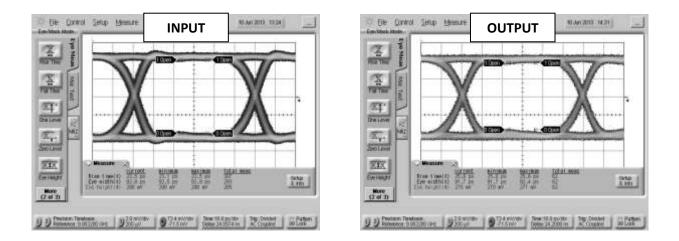


Fig. 7. Oscilloscope measurements of the BTN-0050 with a 10Gb/s PRBS pattern. Eye diagrams are taken with a 2³¹-1 PRBS input demonstrating minimal eye distortion/closure afforded by the extremely low frequency operation of the bias tee.

Model Number	Description	
BTN-0050	40 kHz to 50 GHz Bias Tee with 2.4 mm connectors ¹	

¹Consult factory for other connector options.

Marki Microwave reserves the right to make changes to the product(s) or information contained herein without notice. Marki Microwave makes no warranty, representation or guarantee regarding the suitability of its products for any particular purpose, nor does Marki Microwave assume any liability whatsoever arising out of the use of or application of any product.